

DIVISION OF JUVENILE SERVICES

During the first year of this biennium, more than 800 individual youth received supervision and services.

Currently, **82%** of youth are served in a level of care other than the Youth Correctional Center (YCC).

An analysis of risk and need guides distribution of resources and services. Following a thorough assessment, the appropriate placement setting is determined.

861 Youth & Young Adults Supported Annually*

Agency Custodial Services

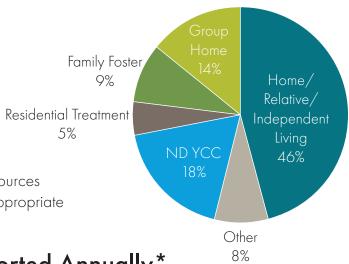
177 Committed Youth

Community Therapeutic Services

- 131 Day Treatment
- 48 Brief Strategic Family Therapy*
- 160 Family Members Impacted by Service*

*Data reflects July 1, 2021 - June 30, 2022

- The Division of Juvenile Services operates eight regional offices and one Youth Correctional Center.
- Brief Strategic Family Therapy (BSFT) was added in 2021 to Fargo, Pingree, Bismarck, Stanley, and Hettinger



Non-Custodial Services (YCC)

115 Detention Placements

Interstate Compact

• 282 Compact Transactions

Divide	Burke	Renville	Bottineau	olette Town	er Cavalier	Pembina
Williams		Ward	McHenry	Devils Benson	Ramsey Lake	Walsh Grand Son Forks
McKenzie	Dunn	McLean	Sheridan	Wells	Eddy Gr	s Steele Traill
Billings Dick Golden Jalley	inson Stark	Olive	Burleigh		Ba	rnes Cass Fargo
Slope	Hettinger	Grant	Emmons	Logan	LaMoure	Ransom
Bowman	/ ams		Sioux	McIntosh	Dickey	Sargent



ADMINISTRATIVE SERVICES

Administrative Services provides administration for the Interstate Compact for Adult Offenders, the Crime Victims Compensation (CVC), the Federal Victim of Crime Act (VOCA) and State Crime Victim Assistance (CVA) grants, and provides management of the DOCR's Case Planning Committee. Administrative Services is a progressive work unit that implements projects that promote effective decision and efficiencies.

PROGRAM HIGHLIGHTS

Interstate Compact (IC): IC creates unique challenges for managing individuals on IC supervision. As a result, ND IC's office works diligently with partner agencies at the county and state level to reach agreements that help clients remain in the best suited, stable environment. The IC office works as one, and implements mindful practices to better serve our clients while maintaining community safety.

CVC: Application processing is more timely and accurate as victims are now able to apply on-line for benefits. A Strategic Plan & Marketing Plan was initiated to help generate more awareness of the program.

VOCA: A federally mandated match waiver process was implemented for subrecipients as well as a background check requirement for agencies having contact with minors.

CVC & Grants	FY 20/21	FY 21/22	Interstate Compact
Number of applications for Crime Victim's Compensation	464	511	Avg. monthly incoming (to ND) case load
Average amount paid to victims per case	\$699	\$868	2021: 498 2022: 467 Avg. monthly outgoing (to ND) case load
Number of Federal VOCA pass through grants	57	57	2021: 921 2022: 901
Average Federal VOCA grant sub-award	\$97,822	\$103,020	



TRANSITIONAL PLANNING SERVICES

Transitional Planning Services (TPS) provides administrative support for Parole Board and the Pardon Advisory Board, develops Sentencing Reports based on Levels of Service Inventory-Revised, handles male classification, prison discharge coordination, mental health release and integration planning, and victim services, is the central coordination of all resident transportation, and provides legal records. TPS has been able to provide support planning for implementation of revised or new correctional programs, policies, and services and has effective and consistent management of parole and probation violations.

- Completed approximately 1,100 sentencing reports
- Conducted over 1,101 initial classifications and development of case plans
- Coordinate discharge of over 1,800 residents
- Prepared over 1,983 cases for action by the Parole Board and execute the board's actions
- Approximately 9 out of 10 residents discharged receive some transition services through a transitional facility or parole and probation supervision. Over 950 parole plans were sent out to parole officers for investigation.
- Assisted in developing interventions for over **1,900** instances where people committed violations of parole or probation
- Transported over **2,200** residents annually throughout ND and the United States
- The North Dakota Parole Board is paroling approximately 80% of the cases reviewed by the board. Parolees are successfully completing their period of parole supervision at a rate of approximately 76%.

The DOCR Victim Services Coordinator is a TPS team member that focuses on providing services and the opportunity for victims to have a voice with the North Dakota Parole Board and Pardon Advisory Board.

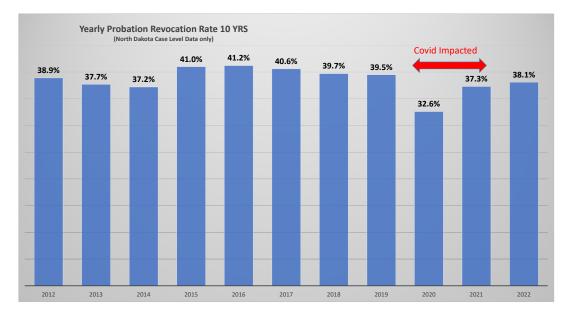
This includes:

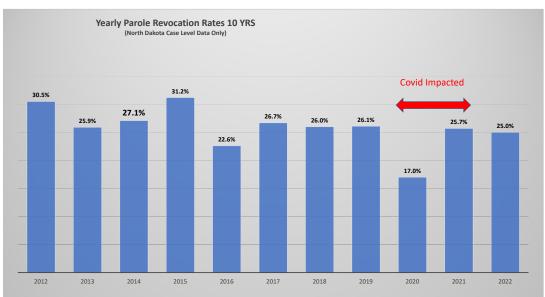
- Providing service and guidance to victims receiving notifications from the North Dakota Statewide Automated Victim Information and Notification Program (ND SAVIN)
- Processed and coordinated the dispursement 149 pardon applications and crimimal history records. In addition, letters of support, opposition, and victims are provided to Pardon Advisory Board members for review and consideration.
- Development and implementation of and on-line booking platform that allow North Dakota Sheriff's Departments and correctional facilities the ability efficiently schedule newly sentenced individuals for arrival at DOCR intake facilities.



PAROLE AND PROBATION SERVICES

Parole and Probation Services provides supervision for people on parole, supervised probation, community placement, community civil commitment and pretrial in the community. Parole and Probation Officers are sworn peace officers with law enforcement responsibilities and skills to enforce the terms of supervision and uphold the law. Officers and support staff are trained to use Core Correctional Practices that research has shown to positively change people's behavior and lead to a reduction in recidivism. Parole and Probation has 149 team members, 94 of which are sworn peace officers. There are 17 district offices throughout the state with approximately 6,500 adults under supervision.



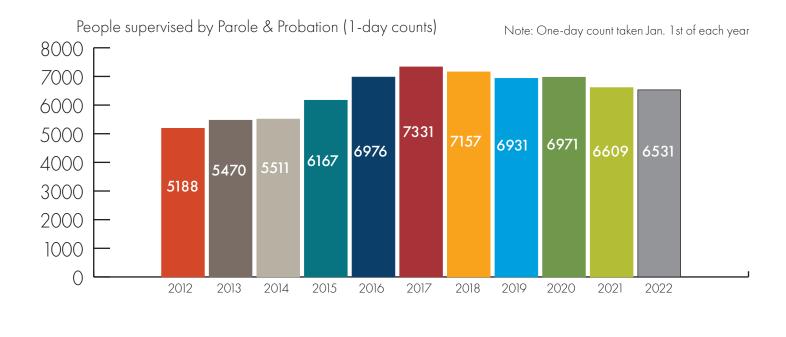


N O R T H **Dakota** Be Legendary.[™]

Corrections and Rehabilitation

PAROLE AND PROBATION SERVICES

- Expanded Pretrial Services to include Ramsey County and full time service to Burleigh and Morton County District Courts.
- Collaborated with the Division of Juvenile Services (DJS) community supervision staff to supervise Emerging Adults (18-24 year-olds) in the Fargo and Grand Forks Offices in an effort to capitalize on the knowledge and experience of DJS staff, improve outcomes for that demographic and reduce caseload sizes. Expanded DJS supervision to include Bismarck/Mandan and Minot Offices in 2022.
- Collaboration with NDSU to conduct an outcome study on Drug Courts in North Dakota.
- Contracted behavioral health services with Southwest Multi-County Correctional Center and Management and Training Corporation in Dickinson and Minot. Plan to expand throughout the northern tier of North Dakota.





NORTH Dakota

Corrections and Rehabilitation

Be Legendary.™

FACILITIES

The North Dakota State Penitentiary (NDSP) is the maximum custody prison housing male residents. NDSP provides housing for up to 779 maximum and medium custody residents. The male orientation unit, a behavioral intervention unit, and medical infirmary are also located at NDSP.

746

Average daily resident population at NDSP from July 2021 – November 2022

1,584

and provided orientation from July 1, 2021 – November 30, 2022

	Preferred	Highest #	Lowest #	Lowest #	Highest #	Lowest #
	# on Shift	at Start	at Start	During Shift	at End	at End
AM	43	42	29	27	42	29
PM	43	42	30	30	42	30
Night	14	16	11	11	16	11

NDSP began recording this data 10/20/22. Data includes 74 days with three shifts per day for a total of 222 shifts. 98% of shifts were captured in this data as of 1/2/23.

data 10/24/22. Data includes 71 days with three

shifts per day for a total of

captured in this data as of

213 shifts. 98% of shifts were

22% of shifts start with preferred number of officers. Individuals received, assessed 85% of shifts have staff working longer than an 8 hour shift.

Total overtime for shifts is 6,870.5 hours

10% of shifts have unscheduled out of facilities runs, i.e. ambulance or emergent medical. 13% of shifts had major incidents.

The James River Correctional Center (JRCC) is the medium security prison housing males. JRCC is located adjacent to the North Dakota State Hospital (NDSH) in Jamestown and provides housing for 437 residents. The Special Assistance Unit (SAU) located within the main building is a 24-bed housing unit for individuals with serious mental illness or other special needs. Capacity, including JRMU, formally the Tompkins unit, is 497. IRCC hearn recording

463		Preferred # on Shift	-	Lowest # at Start	Lowest # During Shift	Highest # at End	Lowest # at End	this data 10/7/22. Data includes 88 days with
Average daily resident	AM	34	27	16	15	29	15	three shifts per day for a total of 264 shifts. 95%
population at JRCC from	PM	34	27	14	14	28	14	of shifts were captured in
July 2021 – November 2022	Night	15	17	10	10	15	10	this data as of 1/2/23.
1	78% of s		staff work	ing longe	r of officers r than an 8 rs			

11% of shifts have unscheduled out of facilities runs, i.e. ambulance or emergent medical. 23% of shifts had major incidents.

Transitional Facilities oversees all minimum custody housing facilities for the state's resident population. This includes the operation of the Missouri River Correctional Center (MRCC), a minimum custody prison for adult males in Bismarck, the oversight of all contracted transitional facilities across the state, and the Office of Facility Inspections. MRCC capacity is 187. MRCC began recording this

459

Individuals admitted to MRCC from July 1, 2021 -November 30, 2022



Average daily resident population at MRCC from July 2021 - November 2022

	Preferred	Highest #	Lowest #	Lowest #	Highest #	Lowest #
	# on Shift	at Start	at Start	During Shift	at End	at End
AM	7	7	4	2	F	6
PM	F	F	2	2	F	4
Night	4	4	3	3	4	3

49% of shifts start with preferred number of officers.

1/2/23. F=Full; MRCC is implementing a 10 hour shift to help with staffing. 58% of shifts have staff working longer than an 8 hour shift.

10% of shifts have unscheduled out of facilities runs, i.e. ambulance or emergent medical. **4%** of shifts had major incidents.



Be Legendary.™

WOMEN'S SERVICES

The Heart River Correctional Center (HRCC) opened Maple Cottage on June 15, 2021 for minimum custody women. Hickory Cottage renovations were completed and ready for occupancy in the fall of 2021. Due to staffing issues and pressure on bed capacity, we closed Maple Cottage (22 beds) and opened Hickory Cottage (32 beds) on January 6, 2022. On October 3, 2022 we retained minimum staffing levels to open both cottages. Capacity is 54.

21

Average daily resident population at HRCC in FY 2022 (July 1, 2021 - June 20, 2022)

> 47 Average daily resident population at HRCC in December 2022

	Preferred #	Highest #	Lowest #	Lowest # During	Highest #	Lowest #
	on Shift	at Start	at Start	Shift	at End	at End
AM	6	7	1	2	9	4
PM	8	9	2	1	7	1
Night	4	4	1	1	4	1

28% of shifts start with preferred number of officers.

23% of shifts have staff working longer than an 8 hour shift.

Total overtime for shifts is **356.5 hours**

15% of shifts have unscheduled out of facilities runs, i.e. ambulance or emergent medical.8% of shifts had major incidents.

Dakota Women's Correctional Rehabilitation Center (DWCRC) is a 126-bed contracted women's prison located in New England consisting of all custody levels and a women's orientation unit, infirmary, and special management unit. In addition to housing women at DWCRC, the DOCR contracts with transitional facilites across the state to house and provide programming to minimum-security women.

94 | **134** Avg. daily population in 2021 vs. 2022 **259** The number of women residents received as new arrivals for fiscal year 2021 **291** The number of women residents received as new arrivals for fiscal year 2022 135 The number of women residents on June 30, 2022

Southwest Multi-County Correction Center (SWMCCC) or DWCRC-Dickinson is the jail in Dickinson, ND. During the height of COVID, DWCRC began using a housing unit at SWMCCC for intake and orientation housing for new female arrivals. This allowed more space for isolation and quarantine at DWCRC. Once courts reopened, housing and substance abuse treatment for the women in DOCR custody quickly exceeded capacity. This 16 bed unit serves as an overflow housing and substance abuse treatment unit for the women.

HRCC began recording this data 10/28/22. Data includes 67 days with three shifts per day for a total of 201 shifts. 98% of shifts were captured in this data.



BEHAVIORAL HEALTH

The purpose of the Behavioral Health Department is to provide comprehensive mental health and substance use disorder services to incarcerated persons and those participating in community supervision. Team members provide assessment services, group and individual therapy, and crisis support with the goal of helping people create positive change and build healthy, prosocial lives. *All data is from 7/2021 - 12/2022

 $\mathsf{T} \mathsf{H} \mathsf{R} \mathsf{O} \mathsf{II} \mathsf{G} \mathsf{H}$ Recovery

> Community-Based Behavioral Health Services: Free Through Recovery

1,317 current participants • 41 different provider agencies More than 4,957 unique participants since Feb. 1, 2018 **68%** met at least 3 out of 4 positive outcomes 91% assessed as posing a moderate-high or high risk for recidivism 42.3% 47.4%

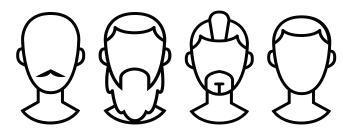
report co-occurring mental report a substance use health and substance use disorders

disorder

10.3%

report a mental health concern

- 91% in prison referred for substance use disorder treatment
- 40% in prison have a serious mental health diagnosis
- 739 completed substance use treatment
- **381** completed Thinking for a Change
- 140 completed Conflict Resolution Program
- 66 completed Sex Offender Treatment
- 199 completed domestic violence offender treatment



Facility-Based Behavioral Health Services: Men

The behavioral health team completed 2,844 crisis assessments with men who expressed risk for suicide, displayed concerning mental health syptoms, or expressed risk for violence



Facility-Based Behavioral Health Services: Women

95% admitted to DWCRC referred for substance use disorder treatment

51% admitted to DWCRC have a serious mental illness diagnosis

133 completed substance use treatment

24 completed Thinking for a Change



EDUCATION DEPARTMENT

The education department exists to provide educational services and workforce readiness programming to residents at the North Dakota State Penitentiary, James River Correctional Center, Missouri River Correctional Center, Heart River Correctional Center, and the Youth Correctional Center. All facilities are accredited Adult Learning Centers and GED Testing Sites. Additionally, the Youth Correctional Center is a fully accredited middle and high school, known as Marmot School through the Department of Public Instruction.



Mandated Programming: GED, Adult Basic Education, and High School Diploma Earners

69 GED graduates at JRCC, MRCC, NDSP

81.75 Total HS credits earned for juveniles

867 Adult Students served seeking a HS diploma or GED

> K GED graduates at DWCRC

6 GED juvenile graduates

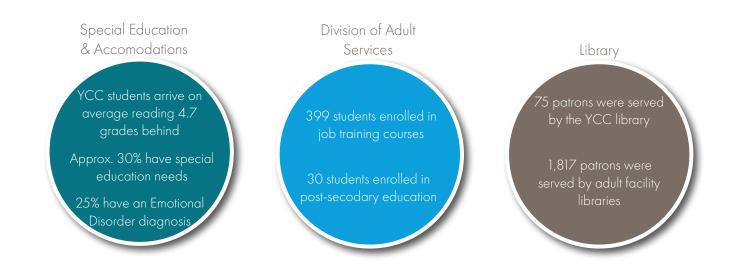
HS diplomas for juveniles



EDUCATION DEPARTMENT

MAJOR SUCCESSES:

Prior and despite COVID, ND DOCR has been in the top five GED passing rates in the nation. This past biennium, ND DOCR education team members have launched educational programming at the new facility HRCC, Parenting Inside Out, The Last Mile, STAR reading, and the option 2 high school diploma pathway., Education staff also completed six Shining Light Academies and initiated a Shining Light Academy in BIU.





ROUGH RIDER INDUSTRIES

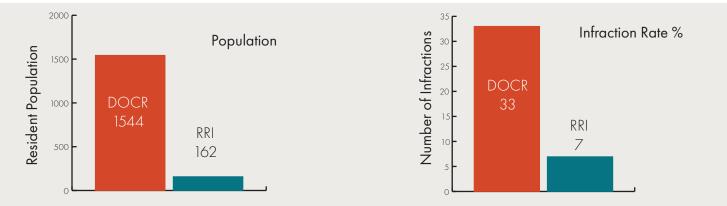
Rough Rider Industries' (RRI) program objective is to provide adults in custody the opportunity to develop work skills that increase their chances of obtaining meaningful employment upon reentry. RRI provides training and learning opportunities in a variety of skill sets and trades, while utilizing the latest manufacturing technologies and production equipment.

Manufacturing Industries at RRI include furniture, seating, upholstery, CAD and graphic design, signs, license plates, laser cutting and engraving, metal fabrication, sandblasting, wet or powder paint, sewing and garment, plastic bags, welding, sandbagging, livestock care, and commissary.

The total resident population employed at DOCR facilities. Compares favorably to the national average of 7.9% of residents employed in correctional industrial programs.

9%

The total percentage of those enrolled in the RRI program who commit some type of rules violation compared to 33% of non-RRI residents.



Examples of RRI products





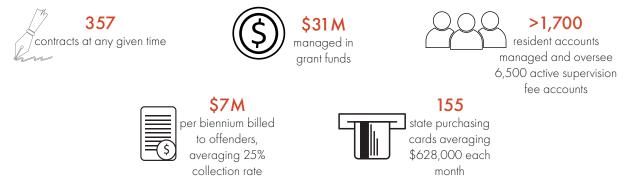






CENTRAL OFFICE

Fiscal Services provides warehousing, purchasing, grants and contracts, accounts payable and accounts receivable, fixed assets, and resident account services for the entire DOCR.





The I.T. Division: During this biennium the DOCR's Information Technology Unit was unified with the North Dakota Information Technology Department. The transition created unique challenges and opportunities at a budgetary and structural level that we continue to partner with NDIT to resolve.

I.T. Unit highlights include: Completed facility upgrades to improve security and safety including high frequency access controls, camera system improvements, implementation of (SIRN) State Interoperable Radio Network, WIFI Network within facilities and Programmable Logic Controllers.

The DOCR also implemented a new Electronic Health Records (EHR) System that is a shared application with the Department of Health & Human Services.

The Physical Plant Services Division is responsible to provide a safe and secure living environment for all of the individuals that have been committed into any one of the four state-funded facilities. The maintenance staff also supervise resident workers daily to assist in building maintenance, laundry operations, grounds care, small remodeling projects, and heating plant operations. This program provides the worker the opportunity to learn a trade or to spark an interest into what they would like to do for a living after their release.

The Physical Plant Services supports the DOCR mission and vision by creating a safe, productive, working and living environment through customer satisfaction, effective asset management, and diligent risk mitigation.



CENTRAL OFFICE

Building NDSP		ilt Sq. Ft.	Building	Year bui	lt Sq. Ft.
Education	1990	8,200	Lift Station	1952	300
DOCR Building	2012	25,510	Building A	1982	34,000
Power Plant	1982	16,554	Building B	1982	16,000
Chiller Building	1982	1,974	Building C	1982	6,000
Warehouse	2012	15,300	Showroom (RRI)		9,600
MTU Building	1981	11,000	Dairy Barn	1928	14,400
Visitation	1987	1,680	JRCC	1720	11,100
Laundry/Storage	1990	2,880	Administration	1966	41,380
Food Service	1990	23,000	ET Housing	1936	87,530
West Cell House	1960	43,000	Amusement Hall	1924	15,210
South Unit	1987	13,752	Inmate Dining Rm.	1925	29,700
North Unit	1987	41,840	Kitchen	1966	24,250
Mandan St./Dairy Barn	1926	15,000	Laundry	1938	19,600
Veh. Mach. Stor.	1926	4,000	Forensic (SAU)	1979	27,890
Med., Ori., Gen., Seg	9. 2012		Inside Maint. Shop	1999	2,000
Programs/Training		25,000	RRI	1999	11,250
Administration	1956	37,330	Outside Maint. Shop	1915	14,210
Recreation Bldg.	1990	9,720	General Store	1987	27,100
Lndry/Shower/Mech		9,616	Front Gate	2000	1,092
South Tower	2012	434	JRMU	1956	26,000
East Tower	1983	400	Edu. (programs bld)	2005	3,080
MRCC					,
Dorm Building	1991	22,250	Carpenter/Elec.	1964	4,000
Carpentry/ICAP	1940	1,280	Centennial Hall	1988	9,800
Water Works/Pump House	1974	480	Chapel Building	1964	4,872
Treatment/Couns.	1982	3,075	Gym/Swimming Pool	1999	20,314
Kitchen/Dining	1982	4,808	Heating Plant	1922	10,338
Maint. Shop	1942	4,000	Hickory Cottage	1955	17,820
RRI Welding/Spray	1962	1,280	Main./Motorpool	1957	4,620
Managers Garage	1943	500	Maple Cottage	1952	7,392
Weight Rm./Welding	1975	2,400	Pine Cottage	2001	13,905
Library	1940	648	Root Cellar	1926	8,576
Welding Storage	1962	225	Superint. House/DJS	1980	2,800
Vo-ed Auto	1969	2,400	Ice House	1,925	1,484
RRI Repair Shop	1984	1,280			
RRI Metal Works	1998	19,00			
Managers Stor.	1991	12,835			
Transitional Hous.	2015	5,400			
Trns. Hous. Day Rm.	2015	1,440			
YCC		.,			
	1961	30,827			
Admin./School	1701	· ·	1		
Admin./School Building Trades Brown Cottage	1981	17,200 6,507			



CENTRAL OFFICE

Staff Development exists to provide training services to team members at North Dakota State Penitentiary, James River Correctional Center, Missouri River Correctional Center, and administration at Central Office.

9999999999999	

Provides up to 40 hours of orientation training, 56-160 hours of pre-service training and 16-75 hours of annual in-service training



During 2021 and 2022, the DOCR has provided training to 281 new team members



All hours required for uniformed staff to instruct off shift is overtime. 2021-2022 = ~2,000 hours

Core Correctional Practices Overview: Core correctional practice team members provide training, assessment, and coaching services designed to reduce reoffending to team members across the ND DOCR, including those employed in by adult facilities, the Parole and Probation Division, and the Division of Juvenile Services. Core correctional practice team members also provide these services to Dakota Women's Correctional and Rehabilitation Center and other facilities contracted by the ND DOCR.

Effective Practices in Community Supervision (EPICS): The purpose of the EPICS model is to teach community officers and case managers and facility case managers how to apply the principles of effective offender risk intervention practices to reduce recidivism. The ND DOCR trained 63 new staff in the model. The initial training is 24-hours of in classroom training and five months of follow-up observations and 2-hour coaching sessions each month. Ongoing, there are annual 1.5-hour coaching sessions and observations and coaching at least twice per year for all team members trained in the model.

Corrections Program Checklist (CPC): The evidence-based CPC was developed by the University of Cincinnati Corrections Institute. It is designed to evaluate the extent to which correctional intervention programs adhere to evidence-based practices. So far this biennium, four additional team members were trained in the assessment tool. This training consists of participating in four days of classroom and practical training; completing an assessment independently; and writing a report outlining the strengths, weaknesses, and recommendations for improvement of the program assessed. Five facilities have been assessed this biennium with this tool.

Corrections Program Checklist-Group Assessment (CPC-GA): The evidence-based CPC-GA was developed by University of Cincinnati Corrections Institute. It is designed to evaluate stand-alone offender-based treatment groups, including those designed to address substance use disorders, criminal thinking, and other areas of risk that lead individuals to engage in criminal activity. The assessment shows the extent to which the groups adhere to evidence-based practices designed to reduce recidivism. Seven team members were trained in the assessment tool this biennium. This training consists of 8-hour classroom training, one-day group observation and interviews of staff, and one day of scoring. Team members must write a report to inform the group leadership about the strengths and weaknesses of the offender-based treatment group and recommendations for improvement. Two offender-based treatment groups were assessed in this training process.



CENTRAL OFFICE

The Human Resources Division is responsible for oversight, development, and management of human resources activities within the DOCR. As of November 2022, the DOCR includes 907.79 authorized fulltime equivalent (FTE) positions spread throughout the Division of Adult Services, Division of Juvenile Services, Central Office, and Rough Rider Industries. In addition, as of November 2022, there were 104 team members in temporary positions providing services for the DOCR, many (76) working part-time hours.

Human Resource personnel were responsible for assisting hiring managers in hiring 228 new team members in 2021 and 277 in 2022. Human Resources created 958 job postings from January 2021 through November 2022, which was an unprecedented increase that tripled the number of job postings from the previous two years. This is due to fewer applicants overall, but also fewer qualified applicants, which requires the DOCR to repost jobs multiple times. The process of filling those vacancies included assessing, screening, and ranking over 4,000 applicants; coordinating the interview process with DOCR managers and applicants; ongoing communication with applicants (confirming oral interview schedules, providing status on the process, confirming start date, etc.); comprehensive criminal background and reference screening; and onboarding all new hires.

DOCR Human Resources continues to work with all DOCR divisions to develop strategies on staff development for succession planning as key DOCR team members continue to retire from state employment at high rates. From January 2021 through November 2022, **6.2% of all DOCR turnover was due to retirement**.

In addition, less than market average salary increases in recent biennium's has resulted in the DOCR losing more team members to other similar corrections and law enforcement employers. From January 2021 through November 2022, **31% of all DOCR turnover was due to team members leaving for other employment,** with an additional 28% resigning without providing a clear reason.

High turnover rates continue to be a concern for several key classifications. Correctional Officer I and II, Juvenile Institutional Residence Specialist I and II, Residential Treatment Agent, and Security Officer are the front-line security classifications within our adult and juvenile correctional facilities and together make up nearly 35% of our workforce. Turnover rates for these classifications average more than 30%, with **Juvenile Institutional Residence Specialists at 73% turnover for 2022**. High turnover in these classifications creates challenges for maintaining a well-trained and experienced staff of front-line corrections professionals. The DOCR competes with regional jails and other law enforcement agencies and more than 32.8% of DOCR turnover in 2021 was due to team members accepting other employment.

Medical and behavioral health positions are increasingly difficult to recruit and retain. Turnover for all Registered Nurse, Licensed Practical Nurse, and Direct Care Associate classifications was **50% for 2021**. Licensed Addiction Counselor turnover was 37.5% overall for 2022, and 50% at the ND State Penitentiary, our largest facility. Other key positions, such as Correctional Officer are especially difficult to recruit in Jamestown, ND. The DOCR has team members who live and work in every county across ND. Increasing salaries for key team members and classifications to keep pace with the market and remain competitive remains extremely important.



CENTRAL OFFICE - MEDICAL

The DOCR medical divisions deliver a constitutional standard of healthcare to individuals sentenced to all five facilities and the structure consists of a Physician (State Correctional Health Authority), Medical Director, Physician Assistants, a Clinical Nurse Specialist, nurses, Psychiatric Nurse Practitioner, Certified Medical Assistants, dentists, and a centralized pharmacy for all facilities including DWCRC and the Burleigh Morton Dentention Center.

ND Youth Correctional Center Primary Care Nursing Care Dental Care Psychiatric Care Access to Specialty Care in the Community	ND State Penitentiary Infirmary Care Primary Care Nursing Care Dental Care Psychiatric Care Nedication Assisted Treatment Access to Specialty Care in the Community		Missouri River Correctional Center Primary Care Nursing Care Dental Care at NDSP Psychiatric Care Medication Assisted Treatment Access to Specialty Care in the Community			James River Correctional Center Infirmary Care Primary Care Nursing Care Dental Care Dental Care Psychiatric Care via telemedicine Access to Specialty Care in the Community	Heart River Correctional Center Infirmary Care Primary Care Nursing Care Dental Care Psychiatric Care via telemedicine Medication Assisted Treatment Prenatal Care Access to Specialty
		NDSP	JRCC	MRCC	HRCC	k	Care in the Community
Doctor Calls 2021		5,420	2,274	651	167	*Note HRCC opene	/
Doctor Calls 2022		4,892	2,455	764	582	June 2021	
Psych Visits 2021		1,797	976	115	66		Total number of residents
Psych Visits 2022		2,015	991	158	218	58/56	cured for Hepatitis C in
Nursing Visits 2021		10,239	4,771	1,007	338		2021 and 2022, respectively.
Nursing Visits 2022		11,509	4,926	1,174	1,548		respectively.

- Implemented medication for Opioid Use Disorder treatment for residents at all adult facilities. Narcan is sent with all residents upon discharge.
- Approximately 1,600 residents are screened annually by the DOCR for latent Tuberculosis infections, HIV, Hepatitis C, and STDs. The DOCR treated 20 patients for latent TB in 2021 and 32 patients in 2022.
- The DOCR medical teams received the Roaming Bison award for their coordinated response and treatment of COVID-19.
- Currently investing in team member training and promoting team member retention though increased training opportunities by collaborating with UND School of Medicine for simulation training for DOCR medical and security team members.
- Implemented a new electronic medical/treatment medical record to help eliminate the information silos between departments for better care of our resident population.
- Pharmacy negotiated with the vendor for significant cost savings on Hepatitis C treatment, allowing the DOCR to treat the most patients for Hepatitis C with a nearly 100% cure rate.
- Eliminated the use of travel nurses to help cover shifts at adult male facilities through increased nursing wages and retention bonuses. Travel nurses cost the department more than \$190K in 2021. It is down to \$8K for the first quarter in 2022. No travel nursing coverage needed for the remainder of 2022 as nursing staffing stabilized.
- Pharmacy, on average, dispenses 5,000 prescriptions per month to the five correctional facilities.
- The medical department continues to follow guidelines to qualify for 340B pricing saving millions of dollars for the medication dispensed at the DOCR pharmacy.